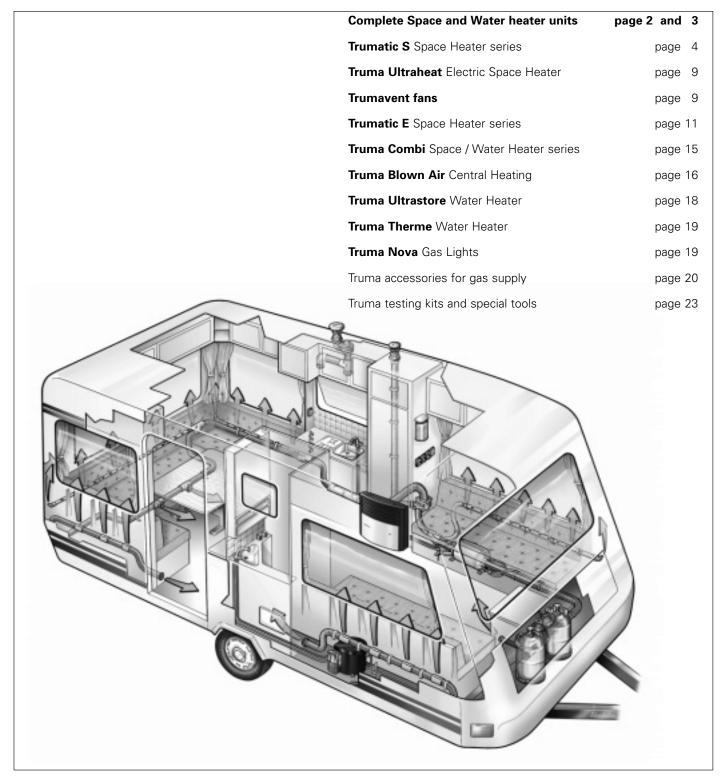


Leisure Products

warmth and comfort for caravans and motor homes

Recommended Retail Price List and Technical Specifications valid from **01 July 1999**



Sales and Service in UK and Eire: Truma (UK) Ltd. Truma House, Hawkins Lane, Burton-upon-Trent, Staffordshire DE 14 1PT.

uma

Heaters

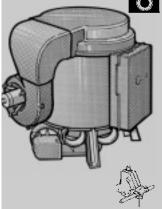
	£ Ex. VAT £ Inc. VAT		Product informatio
S3002U	447.19 525.45	Trumatic S 3002 Auto Ultra 3.40 kW gas and 2 kW electric heater with auto ignitor, integral fan, thermostat, front case (sepia brown) and roof flue kit	
S3002A	337.19 396.20	Trumatic S 3002 Auto 3.40 kW gas heater with auto ignitor, integral fan, thermostat, front case (sepia brown) and roof flue kit	
S3002PU	434.27 510.27	Trumatic S 3002 Piezo Ultra 3.40 kW gas and 2 kW electric heater with piezo ignitor, integral fan, thermostat, front case (sepia brown) and roof flue kit	
S3002P	324.27 381.02	Trumatic S 3002 Piezo 3.40 kW gas heater with piezo ignitor, integral fan, thermostat, front case (sepia brown) and roof flue kit	0
S55TU	606.18 712.26	Truma S 55 T Auto Ultra 5 kW gas and 2 kW electric heater with auto ignitor, integral fan, thermostat, front case (sepia brown) and roof flue kit	
S55T	496.18 583.01	Truma S 55 T Auto 5 kW gas heater with auto ignitor, integral fan, thermostat, front case (sepia brown) and roof flue kit	
S5002U	608.44 714.92	Trumatic S 5002 Auto Ultra 5.50 kW gas and 2 kW electric heater with auto ignitor, integral fan, thermostat, front case (sepia brown) and roof flue kit	
S5002A	498.44 585.67	Trumatic S 5002 Auto 5.50 kW gas heater with auto ignitor, integral fan, thermostat, front case (sepia brown) and roof flue kit	
Other front c	ase colours ava	ilable on request	
For more det	ailed informatio	on of the Truma S series please refer to pages 4 to 8	
For more det 30401-01	ailed informatio 110.00 129.25		
30401-01	110.00 129.25	on of the Truma S series please refer to pages 4 to 8	
30401-01 For more det	110.00 129.25	on of the Truma S series please refer to pages 4 to 8 Truma Ultraheat additional electric heater with beige wall switch	
30401-01 For more det E2400WFK	110.00 129.25 ailed informatic 487.98	Truma Ultraheat additional electric heater with beige wall switch on of the Truma Ultraheat please refer to page 9 Trumatic E 2400 12 V, 2.4 kW gas heater with wall flue	
30401-01 For more det E2400WFK E2400FFK	110.00 129.25 ailed informatio 487.98 573.38 466.02	Truma Ultraheat additional electric heater with beige wall switch on of the Truma Ultraheat please refer to page 9 Trumatic E 2400 12 V, 2.4 kW gas heater with wall flue installation kit and black wall switch Trumatic E 2400 12 V, 2.4 kW gas heater with floor flue	
30401-01 For more det E2400WFK E2400FFK E2800WFK	110.00 129.25 ailed information 487.98 573.38 466.02 547.57 652.32	 Truma Ultraheat additional electric heater with beige wall switch Trumatic E 2400 12 V, 2.4 kW gas heater with wall flue installation kit and black wall switch Trumatic E 2400 12 V, 2.4 kW gas heater with floor flue installation kit and black wall switch Trumatic E 2400 12 V, 2.4 kW gas heater with floor flue installation kit and black wall switch Trumatic E 2400 12 V, 2.4 kW gas heater with floor flue installation kit and black wall switch 	
30401-01	110.00 129.25 ailed information 487.98 573.38 466.02 547.57 652.32 766.48 629.98	 Truma Ultraheat additional electric heater with beige wall switch Trumatic E 2400 12 V, 2.4 kW gas heater with wall flue installation kit and black wall switch Trumatic E 2400 12 V, 2.4 kW gas heater with floor flue installation kit and black wall switch Trumatic E 2400 12 V, 2.8 kW gas heater with wall flue installation kit and black wall switch Trumatic E 2800 12 V, 2.8 kW gas heater with mall flue installation kit and black wall switch Trumatic E 2800 12 V, 2.8 kW gas heater with mall flue installation kit and black wall switch 	

For more detailed information of the Trumatic E series please refer to pages 11 to 14



Combi Heater

Part No.	£ Ex. VAT £ Inc. VAT		Product information
C3402EWF	903.79 1061.95	Truma Combi 3402 12 V, 3.4 kW gas space heater with integral 12 litre, 2 kW gas / 450 W electric water heater, wall flue installation kit and beige wall switch	O
C6002EWF	1021.73 1200.53	Truma Combi 6002 12 V, 6 kW gas space heater with integral 12 litre, 2 kW gas / 450 W electric water heater, wall flue installation kit and beige wall switch	



For more detailed information of the Truma Combi series please refer to page 15



Water Heaters


Part No.	£ Ex. VAT £ Inc. VAT		Product information
71552-11	342.75 402.73	Truma Ultrastore 10 litre, 1.2 kW gas / 450 W electric water heater with wall flue and beige wall switch	NET CO
71512-02	337.71 396.81	Truma Ultrastore 10 litre, 1.2 kW gas water heater with wall flue and black wall switch	

For more detailed information of the Truma Ultrastore please refer to page 18

42011-01

97.79 **114.90**

Truma Therme 5 litre, 300 W electric water heater



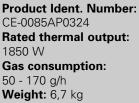
For more detailed information of the Truma Therme please refer to page 19

Part No.	£	Ex. VAT
	£	Inc. VAT


Trumatic S 2200 AKD AKW S 2200 P AKW 420 Alternatives B Α In Germany the Trumatic 35 cm 75 cm Duct lengths up to 120 cm S 2200 is only approved Minimal cowl height | 20 cm | 33 cm | 66 cm for caravans. All Trumatic heaters are available with an operating pressure of 50 mbar on request. 31110-01 196.67 Trumatic S 2200, 30 mbar, with automatic ignitor, exhaust-231.09 connection left (without flue kit) 31110-02 196.67 Trumatic S 2200, 30 mbar, with automatic ignitor, exhaustconnection **right** (without flue kit) 231.09 31130-01 180.29 Trumatic S 2200 P, 30 mbar, with piezo ignitor, exhaust-211.84 connection left (without flue kit) 180.29 Trumatic S 2200 P, 30 mbar, with piezo ignitor, exhaust-31130-02 211.84 connection right (without flue kit) Flue kits Trumatic S 2200 42.12 Wall flue kit short, alternatives A + B (c/w 1 m exhaust 30320-01 duct AE 3, 0.5 m insulating duct ÜR and 2 flue covers) 49.49 Wall flue kit long, alternative C (c/w 1.5 m exhaust duct AE 3, 50.33 30320-02 59.14 0.75 m insulating duct ÜR, 1 double duct support DSW and 2 flue covers) 30320-03 44.30 Roof flue kit (c/w 1 roof flue AK 3, 2.5 m exhaust duct AE 3, 2 m insulating duct, 3 clips ÜS and air intake fitting) 52.05 Flue parts, flue tops for motor caravans and flue accessories for Caravans see page 8. Installation accessories Trumatic S 2200 30230-02 30.71 Thermostat Th 33 (for Trumatic S 2200, 30 mbar) fitting in the gas supply line 36.08 Thermostat Th 35 (for Trumatic S 2200, 50 mbar) 30230-01 30.71 fitting in the gas supply line 36.08 24.71 Rear panel RWSL with heat deflector for S 2200 with 30190-01 29.03 exhaust connection left (for free standing installation) Rear panel RWS with heat deflector for S 2200 with 30190-00 24.71 29.03 exhaust connection **right** (for free standing installation) 59.77 Installation box EKM for S 2200, exhaust connection right and 30171-01

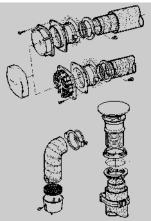
70.23 left (for integrated fitting into a wardrobe)
30280-00
3.10
3.64 Double duct support DSW for side wall flue ducts; necessary for duct lengths 75 and 120 cm (included in the wall flue kit long)

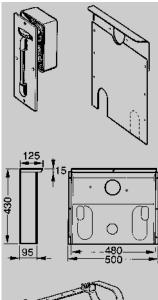
For warm air distribution all Trumavent fans (fitting direct to the installation box) or the Multivent fan can be used (see page 10).

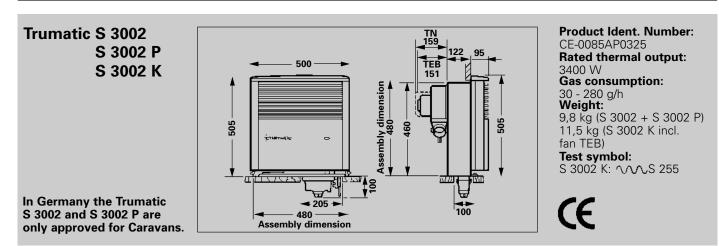










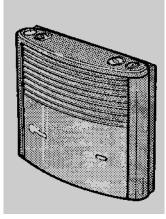


Important: The front case is to be ordered separately! Operation is only authorised with original Truma-front case! All Trumatic heaters are available with an operating pressure of **50 mbar** on request.

31311-01	169.54 199.21	Trumatic S 3002, 30 mbar, c/w automatic ignitor, thermostat and installation box (without front case)
31291-01	156.62 184.03	Trumatic S 3002 P, 30 mbar, c/w piezo ignitor, thermostat and installation box (without front case)
31351-01	211.44 248.44	Trumatic S 3002 K, 30 mbar, (only for motor vehicles in Germany) c/w automatic ignitor 12 V, thermostat and installation box (without front case) 1 Trumavent fan TEB 12 V (41121-01 or 41121-02) is necessary! (please order extra!)
30040-50100	39.89 46.87	Front case sepia brown
30040-50200	39.89 46.87	Front case agate grey
		Roof flue kit Trumatic S 3002
30330-00	36.67 43.09	Roof flue kit (c/w 1 roof flue AK 3 Ø 60 mm, 2.5 m exhaust duct, 2 m insulating duct and 3 clips)
		Flue parts, flue tops for motor caravans and flue accessories for Caravans see page 8.
		Installation accessories Trumatic S 3002
30030-85500	2.90 3.41	Gas line interior connection for Trumatic S 3002 (right fitting)
30030-85600	2.90 3.41	Gas line interior connection for Trumatic S 3002 (left fitting)
30030-04800	21.29 25.02	Air intake extension Cpl. with 50 cm flue duct, perforated plate and extension spring (for difficult fitting situations or vehicles with double-floor)
30010-29200	34.25 40.24	Auto ignition kit for Trumatic S 3002 P after 07/81 (not illustrated)
	heaters Trum	er Truma heaters atic S 3002 and S 3002 P after date of manufacture 07/81 with piezo ignitor.
30040-19100	51.68	Front case sepia brown for Trumatic S 3002

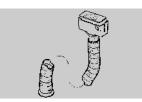
00.72	
55.14 64.79	Front case sepia brown for Trumatic S 3002 P (including piezo ignitor)
51.68 60.72	Front case agate grey for Trumatic S 3002
55.14 64.79	Front case agate grey for Trumatic S 3002 P (including piezo ignitor)
	64.79 51.68 60.72 55.14

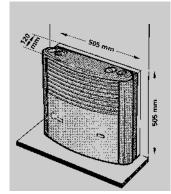
For warm air distribution all Trumavent fans can be used (fitting direct to the installation box), with the comfort kit a fitting of the fan to the wall or the floor is also possible (see page 10).

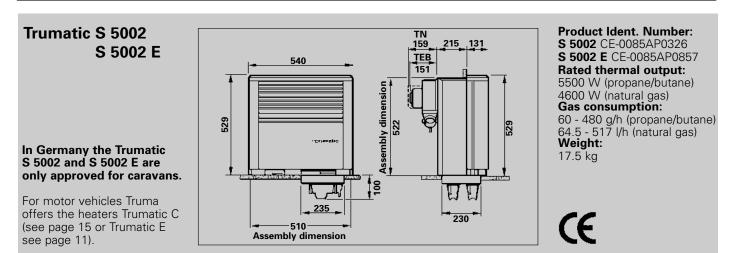












Important: The front case is to be ordered separately! **Operation is only authorised with original Truma-front case!** All Trumatic heaters are available with an operating pressure of **50 mbar** on request.

31511-01	303.26 356.33	Trumatic S 5002, 30 mbar, with automatic ignitor, thermostat and installation box (without front case)
31511-03	318.11 373.78	Trumatic S 5002, 30 mbar, with automatic ignitor, thermostat special installation box for 2 fans (without front case)
31551-01	322.66 379.13	Trumatic S 5002 E, 20 mbar for natural gas, with automatic ignitor, thermostat and installation box (without front case)
31551-03	337.51 396.57	Trumatic S 5002 E, 20 mbar for natural gas, with automatic ignitor, thermostat and special installation box for 2 fans (without front case)
30050-60100	58.57 68.82	Front case sepia brown
30050-60200	58.57 68.82	Front case agate grey
		Roof flue kit Trumatic S 5002

30350-00	45.52	Roof flue kit (c/w 1 roof flue AKL 5 Ø 70 mm,
	53.49	2.5 m exhaust duct, 2 m insulating duct and 3 clips)

(right and left fitting)

Flue parts, flue tops for motor caravans and flue accessories for caravans see page 8.

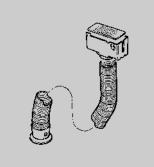
Gas line interior connection for Trumatic S 5002

Installation accessories Trumatic S 5002

Air intake extension Cpl. with 50 cm flue duct, perforated

plate and extension spring (for difficult fitting situations

For the Trumatic S 5002, 2 extensions are necessary



For warm air distribution all Trumavent fans can be used (fitting direct to the installation box), with the comfort kit a fitting of the fan to the wall or the floor is also possible (see page 10).

or vehicles with double-floor)

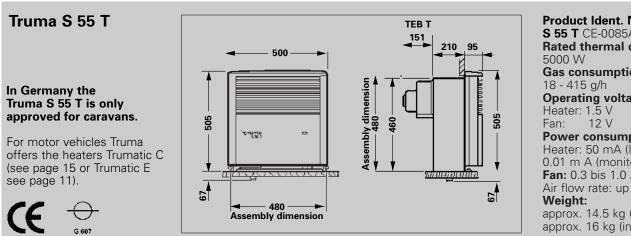
30050-30500

30030-04800

2.90

3.41

21.29 25.02



Important: The front case is to be ordered separately! Operation is only authorised with original Truma-front case and fan TEB T!

31360-01	309.53 363.70	Truma S 55 T, 30 mbar, with automatic ignitor, thermostat and installation box (without front case) 1 Trumavent fan TEB T is necessary! (please order extra)
30080-50100	68.03 79.94	Front case sepia brown (c/w control panel for fan TEB T and ignition pilot light)
30080-50200	68.03 79.94	Front case agate grey (c/w control panel for fan TEB T and ignition pilot light)
41131-01	70.44 82.77	Trumavent fan TEB T, necessary for operation (without control panel)

Roof flue kit Truma S 55 T

30560-00	48.18	Roof flue kit (c/w 1 roof flue AK 55 T Ø 70 mm,
	56.61	2.5 m exhaust duct, 2 m insulating duct and 3 clips)


Flue parts, flue tops for motor caravans and flue accessories for caravans see page 6.


Installation accessories Truma S 55 T

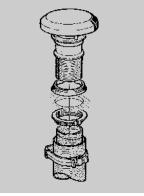
30080-59000	6.00	Air intake extension
	7.05	(for vehicles with high cross arms or deep side skirts)

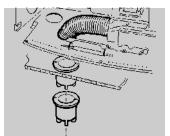
39320-00	6.52 7.66	Air intake duct for flexible combustion air intake (max. length 1 metre!) - price per metre
39050-71800	2.64 3.10	Clip for air intake duct (please always order extra)

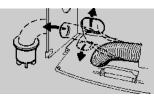
Product Ident. Number: **S 55 T** CE-0085AU0098 **Rated thermal output:** Gas consumption: **Operating voltage:** Heater: 1.5 V **Power consumption** Heater: 50 mA (Ignition) 0.01 m A (monitoring) Fan: 0.3 bis 1.0 A Air flow rate: up to 170 m³/h approx. 14.5 kg (without fan) approx. 16 kg (including fan)









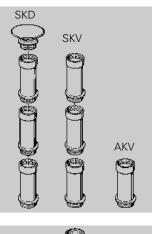


Part No. £ Ex. VAT £ Inc. VAT

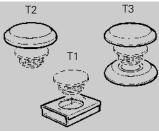
Accessories for flue ducting Trumatic S

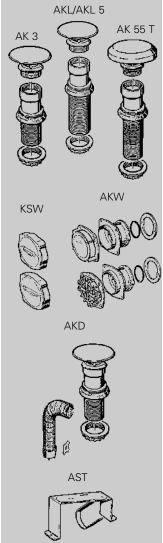
			\sim
30610-00	9.06 10.65	Flue extension SKD 45 cm with flue roof (for caravans with special mountings or places with extreme wind conditions)	
30690-00	6.40 7.52	Flue extension SKV 45 cm	e se
30010-20800	2.13 2.50	Flue extension AKV 15 cm	
30630-04	11.07 13.01	Flue leadthrough UEK for caravan protection double-roofs	<u>S</u>
30700-03	3.94 4.63	Flue top T3 for motor caravans (not for the heater Truma S 55 T)	T2
30700-02	2.66 3.13	Flue top T2 for motor caravans (not for the heater Truma S 55 T)	
30700-01	6.16 7.24	Flue top T1 for motor caravans (not for the heater Truma S 55 T)	
30630-01	7.45 8.75	Roof flue AK 3 Ø 60 mm for the heaters Trumatic 2200 and S 3002	
30630-03	10.91 12.82	Roof flue AKL Ø 60 mm, special version for a roof thickness over 5 cm up to 12 cm, for Trumatic S 2200 and S 3002	AK 3
30651-01	10.06 11.82	Roof flue AKL 5 Ø 70 mm, for the heater Trumatic S 5002, for a roof thickness up to 12 cm	A
30652-02	12.72 14.95	Roof flue AK 55 T Ø 70 mm, for the heater Truma S 55 T, for a roof thickness up to 12 cm	Ĩ
30260-00	21.01 24.69	Wall flue kit AKW (without covers and ducts), for Trumatic S 2200	e
30270-00	10.91 12.82	Flue cover set KSW (2 pieces) for wall flue AKW	KSW
30290-00	15.07 17.71	Roof flue kit AKD (roof cowl AK 3 + air intake duct Cpl. without ducts), for the heater Trumatic S 2200	
30140-00	8.49 9.98	Exhaust duct AE 3 Ø 55 mm (per metre) for the heaters Trumatic 2200 and S 3002 (not illustrated)	
40230-00	3.42 4.02	Insulating duct ÜR Ø 65 mm (per metre) for the heaters Trumatic 2200 and S 3002 (not illustrated)	
40240-00	0.38 0.45	Clip ÜS Ø 65 mm for attaching the insulating duct ÜR to the wall (not illustrated)	
30160-00	10.02 11.77	Exhaust duct AE 5 Ø 65 mm (per metre) for the heater Trumatic S 5002 and Truma S 55 T (not illustrated)	
40250-00	4.51 5.30	Insulating duct ÜR 5 Ø 75 mm (per metre) for the heater Trumatic S 5002 and Truma S 55 T (not illustrated)	
40260-00	0.46 0.54	Clip ÜS 5 Ø 75 mm for attaching the insulating duct ÜR 5 to the wall (not illustrated)	
30620-00	2.94 3.45	Exhaust duct support AST (ensures a continual rise of the exhaust duct in difficult fitting situations and for older heaters)	

Product information









Part No.	£ Ex. VAT £ Inc. VAT		Product information
Truma Ultr	aheat	Power supply: 230 V~, 50Hz Power consumption at power setting: 500 W: 2.2 A 1000 W: 4.5 A 2000 W: 8.5 A Weight: approx. 2 kg	
the heaters Trur (with new semi and installation Not to be used	matic S 3002 (F -circular front d box. for Trumatic S 3	thermostat, control panel and 3 m connecting cable. Suitable for) after date of manufacture 07/81 and Trumatic S 5002 after 04/98 esign) and Truma S 55 T Installation between the heat exchanger 3002 K, S 5002 K, and S 5002 until 04/98 (with old square front Ilation is only to be carried out by an expert! Additional electric heater Truma-Ultraheat with a special recessed beige control panel Additional electric heater Truma-Ultraheat with a standard on surface fitting black control panel	New!
34300-01 34200-01 34030-01	22.46 26.39 20.21 23.75 2.62 3.08	Extension cable 5m for the control panel (not illustrated) Remote sensor FFC c/w 4 m connecting cable Control panel frame BRC for flush fitting the standard on surface control panel	BRC FFC
Trumavent for the hea Trumatic S (not for Truma	aters S	Current input TEB-2: 0.3 - 1 A (4 - 13 W) TN-2: 0.5 A (65 W) Air flow with air duct ÜR Ø 65 mm TEB-2: 180.000 litres/h TN-2: 190.000 litres/h TN-2: 190.000 litres/h TN-2: Air flow with air duct VR Ø 72 mm TEB-2: 205.000 litres/h TN-2: 190.000 litres/h	
41121-01	91.09 107.03	Trumavent fan TEB-2 (12 V), with automatic speed control and control panel to fit in front case (only for Trumatic S 3002 with new design)	
41121-02	87.63 102.97	Trumavent fan TEB-2 (12 V), as above with external control panel	The second se
41231-01	120.71 141.83	Trumavent fan TEN-2, 12 V fan with automatic speed control, control panel to fit in front case and Transformer 230 / 12 V (only for Trumatic S 3002 with new design)	
41231-02	117.37 137.91	Trumavent fan TEN-2, as above with external control panel	The second
41221-01	69.88 82.11	Trumavent fan TN-2 (230 V , standard version) with external control panel	Connection for air ducts ÜR Ø 65 mm or VR Ø 72 mm
40000-47700	32.20 37.84	Transformer SPU 230/12 V, for operation of the Trumavent fan TEB-2 with 230 V	SPU

	£ Inc. VAT
Part No.	£ Ex. VAT

Product information

Multivent-Fan TBM

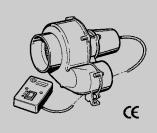
For warm air distribution of the heater Trumatic S 2200 (in conjunction with a intake nozzle DM, part no. 40670-00), as an additional fan for increasing the air output in particularly long warm air duct systems or as an extractor fan in the kitchen or toilet.

41140-01	52.05
	61.16

Multivent fan TBM	12 V (universal fan)
Measurements:	L 150 / W 130 / H 124 mm
Current input	partial load: 0.23 A
	full load: 0.5 A
Air flow rate	partial load: 40.000 l/h
	full load: 80.000 l/h

Accessories for Truma Multivent fan 12 V

40670-00	3.10 3.64	Air intake nozzle DM for connecting the Multivent fan to the heater rear panel or installation box (suitable for air ducts ÜR Ø 65 mm)
30630-02	10.10 11.87	Roof flue AKR for ventilation outlet (with rain protection)



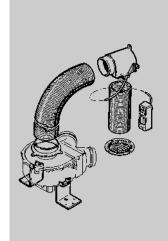
Connection for air duct $\ddot{\text{UR}}$ Ø 65 mm





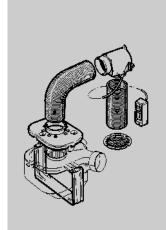
Truma Comfort kit with Airmix

40621-01	35.86 42.14	Comfort kit AXK-2, Cpl. with Airmix, for Trumavent fans after 05/96 (not for motor caravans or floor flued heaters) - not for Truma S 55 T -
40000-47900	13.12 15.42	Control panel cable 1300 mm long, necessary for Trumavent fans TEB 2 from 05/96 with the control panel integrated in the front case of the heater (not illustrated)



40620-01

35.86 Comfort kit AXK, Cpl. with Airmix, for Trumavent fans42.14 until 05/96 (not for motor caravans or floor flued heaters)



Trumatic E 2400

The Trumatic E 2400 is approved by the General Federal Office for Motor Vehicles. Test symbol: $\sim \sim \sim S 260$



Heater with thermostat, control panel, 4 m cable and mounting kit (models with 50 mbar, versions with a 10 m control panel cable, 24 V or with a special control panel for installation in existing cut-outs on request).

37110-01	453.10 532.39	Trumatic E 2400 30 mbar, 12 V, (without flue kit)
37800-01	549.39 645.53	Trumatic E 2400 for natural gas (CNG), (without flue kit)

Flue kits Trumatic E 2400

39370-01	34.88 40.98	Wall flue kit EW 24, Cpl. with 1 m exhaust duct, 1 m combustion air supply duct and clips
39370-02	103.16 121.21	Wall flue kit EAW 24, (for external fitted heaters) Cpl. with 0.5 m exhaust duct, 1 m combustion air supply duct, clips and air duct leadthrough
39061-00	12.92 15.18	Floor flue BK 24 long
39061-01	12.92 15.18	Floor flue BK 24 short only for vehicles with a floor thickness up to 10 mm


Single flue parts Trumatic E 2400

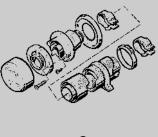
	20.57 24.17	Wall flue WK 24, Cpl. with cover (without ducts)
39140-00	4.91 5.77	Flue cover KKW
39420-00	6.52 7.66	Exhaust duct AA 24 Ø 33 mm (per metre)
39440-00	7.41 8.71	Combustion air supply duct ZR 24 Ø 64 mm (per metre)
40240-02	0.38 0.45	Clip ÜS (black)

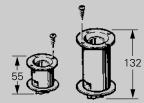
Product Ident. Number: CE0085AO008 Rated thermal output: 2400 W Gas consumption: propane/butane Partial-/Full Ioad: 100/200 g/h natural gas Partial-/Full Ioad: 130/240 I/h

Product information

Partial-/Full load: 130/240 l/h Current input: 0.6 / 1.1 A Rest current: 0.01 A Air flow rate: 77 / 130 cm³/h Weight: 4.7 kg





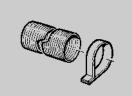


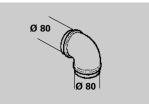
Product information

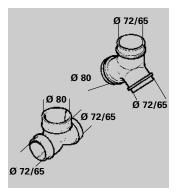
Air ducting parts Trumatic E 2400

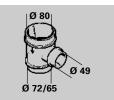
39450-00	7.41 8.71	Air duct VR 80 (per metre) outer Ø 80 mm , inner Ø 76 mm
39590-00	0.76 0.89	Clip ZRS Ø 80 mm
39490-00	6.24 7.33	Elbow 90° BG 80 (for air duct Ø 80 mm)

39610-00	9.86 11.59	Y-pipe 80 (inlet: Ø 80 mm, outlet: 2 x Ø 65/72 mm)
39540-00	9.86 11.59	T-pipe 80 (inlet: Ø 80 mm, outlet: 2 x Ø 65/72 mm)









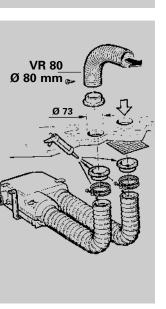
39500-01	9.82
	11.54

Air diffuser LR 80 (inlet: Ø 80 mm, outlet: 1 x Ø 65/72 mm and 1 x Ø 49 mm)

Air leadthrough for external fitted heaters Trumatic E 2400

39080-16900	29.75 34.96	Air duct LF 18, Ø 76 mm for external fitting (standard length 60 cm)
39080-21800	1.81 2.13	Wire clip LFS 18
39050-73400	2.74 3.22	Connector-piece (for air ducts Ø 76 mm)
39010-44200	1.45 1.70	Protection grill
39050-74000	2.86 3.36	Fastening strap

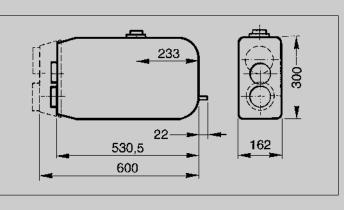
The layout of the warm air distribution is individualy matched to the type of vehicle (see Truma warm air system accessories from page 16).



Trumatic E 2800 (A) E 4000 (A)

The Trumatic E 2800 and E 4000 are approved by the General Federal Office for Motor Vehicles Test symbol: E 2800: M S 140 E 4000: M S 139 Product Ident. Number: E 2800: CE-0085AP0231 E 4000: CE-0085AP0232

CE of the second second



Heater Cpl. with thermostat, control panel with 4 m cable and mounting kit (models with 50 mbar, versions with a 10 m control panel cable, 24 V or with a special control panel for installation in existing cut-outs on request).

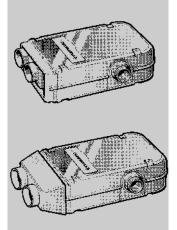
32210-01	617.06 725.05	Trumatic E 2800 30 mbar, 12 V (without flue kit)
32310-01	739.42 868.82	Trumatic E 4000 30 mbar, 12 V (without flue kit)
32150-01	706.42 830.04	Trumatic E 2800 A 30 mbar, 12 V for external fitting (without flue kit)
32490-01	816.70 959.62	Trumatic E 4000 A 30 mbar, 12 V for external fitting (without flue kit)

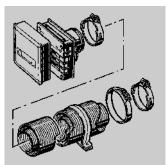
Flue kits Trumatic E 2800 and E 4000

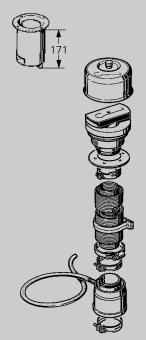
39690-01	35.26 41.43	Wall flue kit EW c/w 1 m exhaust duct, 1 m combustion air supply duct and clips
39690-03	24.75 29.08	Wall flue kit EAW (for external fitted heaters) c/w with 0.3 m exhaust duct, 0.3 m combustion supply duct and clips
39690-00	75.45 88.65	Roof flue kit ED c/w 2 m exhaust duct, 2 m combustion air supply duct, condensation trap and clips
39510-00	12.92 15.18	Floor flue AB
39340-01	20.57 24.17	Wall flue AW-2, Cpl. with cover (without ducts)
39330-01	4.91 5.77	Wall flue cover KW-2
39600-01	26.49 31.13	Roof flue AD, Cpl. with cover (without ducts)
39620-01	10.59 12.44	Roof flue cover KMD
39670-00	16.83 19.78	Condensation trap KWA
39320-00	6.52 7.66	Exhaust duct AA 3 Ø 55 mm (per metre)
39580-00	7.41 8.71	Combustion air supply duct ZR Ø 80 mm (per metre)
39590-00	0.76 0.89	Clip ZRS Ø 80 mm

Rated thermal output: E 2800: 2800 W E 4000: 3700 W Gas consumption: E 2800: Partial load: 110 g/h Full load: 225 g/h E 4000: Partial load: 150 g/h Full load: 310 g/h Current input: E 2800: 0.5 / 0.8 A E 4000: 1.0 / 2.3 A Rest current: 0.01 A Weight: approx. 10 kg Air flow rate: E 2800: 70 m³/h (140 m³/h

E 2800: 70 m³/h / 140 m³/h E 4000: 120 m³/h / 190 m³/h







 Part No.
 £ Ex. VAT
 Product information

 £ Inc. VAT
 Air ducting parts Trumatic E 2800 and E 4000
 Product information

	-9 parte na	
39550-00	6.76 7.94	Air duct VR Ø 72 mm (per metre) for direct connection to the heaters Trumatic E 2800 and E 4000 $$
39560-00	0.76 0.89	Clip VRS Ø 72 mm
39570-00	9.06 10.65	Insulating duct I 80 Ø 85 mm (for air duct VR 72, e. g. contact protection for Trumatic E 4000)
39590-00	0.76 0.89	Clip ZRS Ø 80 mm

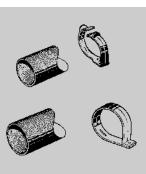
Air leadthrough for external fitted heaters Trumatic E 2800 A and E 4000 A

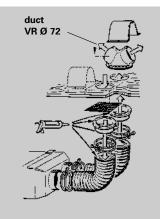
39760-00	31.72 37.27	Air duct LF Ø 106 mm (per metre)
39770-00	1.81 2.13	Clip LFS Ø 106 mm
39010-76900	2.78 3.27	Connector piece Ø 106 mm
39750-00	13.77 16.18	Air diffuser LVE (outlet for 2 x air duct VR Ø 72 mm) Cpl. with protection grill and protective panel

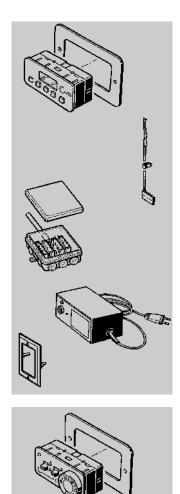
The layout of the warm air distribution is individualy matched to the type of vehicle (see Truma warm air system accessories from page 16).

Accessories for electronics Trumatic E

39890-00	99.32 116.70	Time switch ZUE 12/24 V c/w installation frame and 4 metres cable
39010-77300	10.61 12.47	Remote sensor FF c/w with 4 m cable
39010-77400	16.10 18.92	Remote sensor FF 1 c/w with 10 m cable
39010-78300	19.40 22.80	Extension cable 4 m for electrical accessories, e.g. time switch or remote sensor (not illustrated)
39010-78400	32.81 38.55	Extension cable 10 m for electrical accessories, e.g. time switch or remote sensor (not illustrated)
39010-78200	9.06 10.65	Multiple plug adaptor MSD with 0,3 m connection cable (for connecting different accessories, e.g. time switch and remote sensor)
39900-01	131.90 154.98	Power supply unit NT 230/12 V steady load 6 A! Measurements: 19 x 13 x 7,5 cm, weight: 900 g
39980-01	2.62 3.08	Control panel frame BR for flush-fitting the standard control panel
39050-39000	58.28 68.48	Special control panel for installation in existing cut-outs (e.g. intrument panel) with thermostat, 4 m cable and installation frame
39050-38900	91.25 107.22	Special control panel for installation in existing cut-outs (e.g. intrument panel) with thermostat, 10 m cable and installation frame







Truma Combi Product Ident. Number: C 3402 CE-0085AS0121 C 6002 CE-0085AS0122		ruma Combi 3402	Truma Combi 6002	Current input at 12 V: (heater + boiler) C 3402: 0.2 - 2.4 A / Ø 0 C 6002: 0.2 - 2.4 A / Ø 1 (heating up boiler): 0,4 A Rest current: 0.001 A Water capacity: 12 litre: Heating up time to 70° approx. 35 Min. (boiler) app. 80 Min. (heater + b Water pressure: max. 2.8 bar Air flow rate: C 3402: max. 218 m ³ /h
C 0002 CL-0003A30122				,
<i>((</i>	Burner stage			C 6002: max. 240 m³/h
	Rated therm. output:		2000 W 4000 W 6000 W	Weight:
	Gas consumption:	170 g/h 285 g/h	170 g/h 330 g/h 490 g/h	17.6 kg (without water)

All Combi heaters c/w room thermostat, control panel with 3 m connecting cable, mounting parts, electrical safety/drain valve and water connections for Ø 10 mm flexible water tubes. (water connections for semi-rigid piping on request). Gas pressure: 30 mbar (28 mbar propane/37 mbar butane).


33331-05	873.46 1026.32	Truma Combi 3402 with electrical heating collar (230 V, 450 W) for warm water c/w special recessed beige control panel (without flue kit)
33311-01	767.60 901.93	Truma Combi 3402 c/w on surface fitting black control panel (without flue kit)
33631-05	991.40 1164.90	Truma Combi 6002 with electrical heating collar (230 V, 450 W) for warm water c/w special recessed beige control panel (without flue kit)
33611-01	885.53 1040.50	Truma Combi 6002 c/w on surface fitting black control panel (without flue kit)

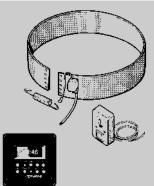
Flue kits Truma Combi

34110-01	30.33 35.64	Wall flue kit CW, with 1 m exhaust duct, 1 m combustion air supply duct and clips (without cover)
34121-01	56.59 66.49	Roof flue kit CD, with 2.5 m exhaust duct, 2.5 m combustion air supply duct and clips (without cover)
34011-01	14.99 17.61	Wall flue WKC (without cover and ducts)
34051-01	19.48 22.89	Roof flue DKC 2 (without cover and ducts)
39320-00	6.52 7.66	Exhaust duct AA 3 Ø 55 mm (per metre)
39580-00	7.41 8.71	Combustion air supply duct ZR Ø 80 mm (per metre)
39590-00	0.76 0.89	Clip ZRS Ø 80 mm

Accessories Truma Combi

34300-01	22.46 26.39	Extension cable 5 m for control panel (not illustrated)
34140-01	143.17 168.22	Heating collar retrofit kit 230 V, 450 W for water (only available for Trumatic C, series 2)
34040-01	107.67 126.51	Time switch ZUC with possibility to lower the temperature at night, c/w 3 m cable
34000-38400	18.72 22.00	Extension cable 5 m for time switch ZUC (not illustrated)





Ø 0.9 A Ø 1.1 A 4 A itres **70°C:** er) + boiler) /h /h er)

Ö.



Part No.	£ Ex. VAT £ Inc. VAT		Product information
34170-01	28.34 33.30	Remote control for the electrical safety-/drain valve Series 2 from 06/97 c/w 3 m connecting cable	
34000-86000	12.18 14.31	Cable extension 5 m for remote control	
34070-01	34.11 40.08	Flue extension KVC	KVC SDDF
34080-01	5.74 6.74	Flue leadthrough SDDF for caravan protection double-roofs	30 cm
34030-01	2.62 3.08	Control panel frame BRC for flush fitting the control panel or the time switch	
39981-01	2.62 3.08	Control panel frame BR for flush fitting the control panels for electrical heating 230 V or remote control	BRC BR
34200-01	20.21 23.75	Remote sensor FFC c/w 4 metres connecting cable	
34090-00	5.74 6.74	Elbow BGC for direct connection to the warm air outlet of the heater Truma Combi (outlet for air ducts Ø 65 or 72 mm)	FFC
40352-00	0.68 0.80	Blanking plug VD for closing a warm air outlet at the heater Truma Combi 3402	BGC

Truma warm air systems

40690-01	36.19 42.52	Airmat (air diffuser with remote control) for air ducts ÜR Ø 65 mm	
40230-00	3.42 4.02	Air duct ÜR Ø 65 mm	
40240-00	0.38 0.45	Clip ÜS Ø 65 mm	

VD

P

- 39550-00 6.76 Air duct VR Ø 72 mm 7.94
- 39560-00 0.76 Clip VRS Ø 72 mm 0.89
- 7.41 Air duct ZR Ø 80 mm 39580-00 8.71
- 40680-00 19.64 Insulated waterproof air duct DRI Ø 85 mm 23.08 (standard length 1.5 m)
 - 0.76 Clip ZRS Ø 80 mm 0.89
- 39170-00 7.41 Air duct ZR 18 Ø 49 mm 8.71
- 39190-00 0.76 Clip ZRS 18 Ø 49 mm 0.89
- 40210-00 1.93 Air duct AZR Ø 22 mm 2.27

0.26

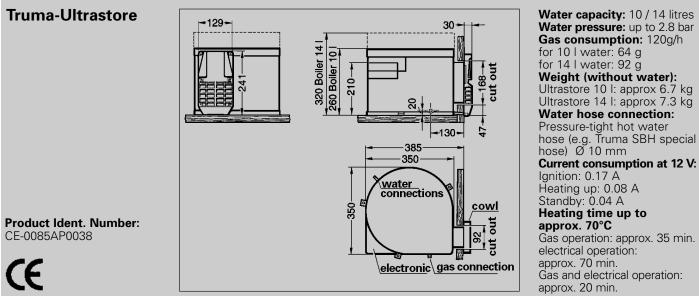
0.22 Clip AZS Ø 22 mm



40220-00

39590-00

Part No.	£ Ex. VAT £ Inc. VAT		Product informatic
40110-01	2.66 3.13	Air outlet BE (for air ducts Ø 65 or 72 mm)	BE SCW 2
39971-01	8.35 9.81	Swivelling air outlet SCW 2 non-closable air outlet for the heaters Trumatic E + Trumatic C (for air ducts Ø 72 or 80 mm)	
40700-01	2.27 2.67	Wall outlet vent WL (for air ducts Ø 65 or 72 mm)	
40170-01	1.37 1.61	End air outlet EN (for air ducts Ø 65 mm)	EN EM
40180-00	0.93 1.09	Nut EM for end air outlet EM	ÜΤ Υ Υ
40150-01	1.73 2.03	T-pipe ÜT (for air ducts Ø 65 or 72 mm)	
39030-04000	6.32 7.43	Y-pipe (for air ducts Ø 65 or 72 mm)	BG SP
39010-76400	6.02 7.07	Elbow BG (for air ducts Ø 65 or 72 mm)	
40120-00	6.94 8.15	Cord operated duct shut off SP (for air ducts Ø 65 or 72 mm)	SP 2
40120-01	11.57 13.59	Remote controlled duct shut off SP 2 as above, but with a remote control slide for fitting on a wardrobe	
40160-00	2.35 2.76	Straight coupling ÜM (for air ducts Ø 65 or 72 mm)	
40130-00	2.46 2.89	Branch-T AT, e.g. for refrigerator ventilation in summer ((for air ducts Ø 65 or 72 mm) outlet Ø 22 mm)	
40352-00	0.68 0.80	Blanking plug VD	
39010-81300	3.02 3.55	Reducer RZ (from air ducts Ø 72 mm to Ø 49 mm)	RZ
39410-01	8.82 10.36	Air diffuser LR (for air ducts Ø 65 or 72 mm, T-outlet Ø 49 mm)	
		Truma Isotherm system	
40300-00	4.81 5.65	Duct branch RT for Isotherm system (for air duct Ø 65, outlet Ø 35 mm)	RT 🖓
40320-00	4.21 4.95	lsotherm duct IR Ø 35 mm (per metre)	
40340-00	0.81 0.95	Double-clip DS (for isotherm duct Ø 35 mm and air duct ÜR Ø 65 mm)	DS IR
40330-00	0.38 0.45	Clip IS (for isotherm duct Ø 35 mm)	IS EC
40310-00	1.73 2.03	Corner air outlet EC for isotherm duct Ø 35 mm (with cover)	
40640-00	11.91 13.99	Duct casing, length 65 cm, incl. 2 holding angles (without air outlet)	RA
40100-00	6.52 7.66	Corner air outlet EBE (connection for air duct ÜR Ø 65 mm)	EBE DT
40660-00	3.22 3.78	Air intake nozzle DT Ø 80 mm (for fan connection in special cases)	



Storage water heater with control panel, 3 m connecting cable, wall flue, flue cover KBS 2, safety/drain valve and non return valve. Gas pressure **30 mbar** (28 mbar propane/37 mbar butane)

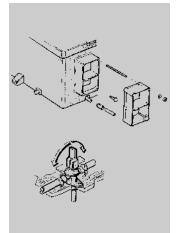
71552-11	342.75 402.73	Ultrastore, gas and electric (450 W) water heater (10 litres) c/w water connections for flexible water tubes and special recessed beige control panel (water connections for semi-rigid piping on request)
71512-02	337.71 396.81	Ultrastore, gas water heater (10 litres) c/w black on surface fitting control panel (water connections on request)
71632-02	436.13 512.45	Ultrastore, gas and electric (450 W) water heater (14 litres) c/w black on surface fitting control panel (water connections on request)
71612-02	372.13 437.25	Ultrastore, gas water heater (14 litres) c/w black on surface fitting control panel (water connections on request)

In difficult fitting situations within motor vehicles and caravans, the **Truma Boat Boiler** with flexible exhaust ducting via the wall or through the roof can be used.

Installation accessories Truma Ultrastore

70000-53500	15.13 17.78	Cable extension 5 m for control panel (not illustrated)
70131-00	15.70 18.45	Flue extension VBO 2, length 50 mm (for wall thickness over 35 mm necessary)
70000-03300	2.25 2.64	Non return valve (not illustrated) (essential extra for immersion pumps)
70141-02	14.73 17.31	Safety/drain valve ABO 2.8 bar (in some fitting situations an additional valve will be necessary) for flexible water hose Ø 10 mm
70141-04	14.73 17.31	Safety/drain valve ABO 2.8 bar as above but with a straight connector Ø 10 mm for semi-rigid piping (John Guest System)
70141-01	14.73 17.31	Safety/drain valve ABO 2 bar for flexible water hose Ø 10 mm
70121-01	4.91 5.77	Flue cover KBS 2 (not illustrated) for Truma water heaters series 2 + 3 after 01/92
70120-01	4.91 5.77	Flue cover KBS (not illustrated) for Truma water heater series 1 until 01/92

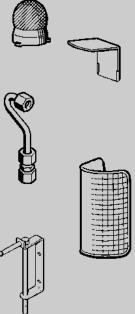
electrical operation: approx. 70 min. Gas and electrical operation: approx. 20 min.



Part No.	f Ex. VAT f Inc. VAT		Product information
Truma-The	erme	Water capacity: 5 litres Water pressure: max 1.2 bar Electric heater element: 230 V ~ (300 Watt) Heating time: approx. 50 min. Temperaturer: 65°C Length / hight / breadth: 37 cm / 23 cm / 22 cm Weight: approx. 2 kg	
42011-01	97.79 114.90	Therme TT-2, (storage water heater) c/w remote control and drain valve (without mixing valve)	
40020-00300	7.69 9.04	Mixing valve for Truma-Therme	
70141-10	14.73 17.31	Safety/drain valve ABO 1.5 bar for flexible water hose \emptyset 10 mm, necessary when connecting the Truma Therme to a central water supply (city mains)	
Accessorie	es for the v	vater system	
70110-00	3.20 3.76	Water hose SBH (per metre) (food quality, pressure-tight up to 3.5 bar and temperature resistant up to + 80°C)	C. S.
40710-00	0.40 0.47	Hose clip for securing water hose on warm air duct	

Truma Nova	gaslights	Product Ident. Number:NLZS: CE-0085AQ1055 NLS: CE-0085AR0491Output:up to approx. 60 WattGas consump.:10 - 40 g/h	
12310-01	73.06 85.85	Nova gaslight NLZS, 30 mbar, with safety ignition device (c/w a white fibre glass shade SW, 2 screw-on mantle and heat deflector)	
12230-02	49.91 58.64	Nova gaslight NLS, 30 mbar, without safety ignition device (c/w a white fibre glass shade SW and 2 screw-on mantle) Not for motorised vehicles!	
		All Truma Nova gaslights are available with an operating pressure of 50 mbar on request.	
		Accessories for Nova gaslights	
10200-00	3.98 4.68	Screw-on mantle NG	
10000-32300	5.03 5.91	Heat deflector WNL (additional for gaslight NLS)	
10000-38000	7.59 8.92	On surface fitting for laying the gas supply line on surface	R
10000-39000	0.89 1.05	Air throttle LK (not illustrated); retrofit part for older gaslights NLZS/NLS	
10310-01	13.48 15.84	Shade SW (fibre glass, white) for Nova gaslights NLZS and NLS	
10300-01	13.48 15.84	Shade NWS, cornered shape, for gas light NL (not illustrated)	
10400-00	13.48 15.84	Piccolo globe for Truma camping lights (not illustrated)	0
10000-05500	8.05 9.46	Flint ignitor	





Part No.	£ Ex. VAT	Product information
	£ Inc. VAT	

Truma Triomatic


Regulator switch-over automatic with pol-connection for two propane gas cylinders

New!

Ę	51300-04	71.37 83.86	Triomatic, 30 mbar, regulator automatic switch-over for 8 mm gas supply line (1 appliance- 1 operating- 1 reserve regulator, 2 flexible gas hoses W 40 / 3/8"I/h and 1 T-piece)	New!
Ę	51300-05	71.37 83.86	Triomatic, 30 mbar, as above for 10 mm gas supply line	-
Ę	50610-05	5.55 6.52	Flexible gas hose W 40 / 3/8"I/h 40 cm long for Triomatic (spare)	
Ę	50610-06	10.10 11.87	Flexible gas hose W 100 / 3/8"I/h 100 cm long for Triomatic	
Ę	50610-07	12.20 14.34	Flexible gas hose W 150 / 3/8"I/h 150 cm long for Triomatic	
Ę	50200-01	39.85 46.82	Remote indicator, for Triomatic regulator automatic switch-over, (to prevent malfunctions occurring in the gas system during winter operation, the remote indicator can be supplemented with one or two defrosters (Eis-Ex) (Part. no. 53100-01)	New!
Ę	53100-01	7.61 8.94	De-icer "Eis-Ex" 12 V antifrost for pressure regulator	a B
Ę	53110-01	18.44 21.67	TEX transformer plug (12 V, 4 Watts) for operation of the remote indicator and the "Eis-Ex" with 230 V (only for use on the continent)	

Truma accessories for the gas supply

57010-01	37.92 44.56	Gas remote switch GSE 12 V for single gas cylinder unit with 8 mm gas supply line, mounting between gas pressure regulator and flexible gas hose, c/w 1.5 m connecting cable for appliances with a total output up to 5.5 KW	
57020-01	37.92 44.56	Gas remote switch GSD 12 V for two-cylinder gas unit with 10 mm gas supply line (or fixed gas line, e.g. gas tanks), mounting between gas line and T-piece, c/w 1.5 m conn. cable for appliances with a total output up to 5.5 KW	a"
57021-01	40.86 48.01	Gas remote switch GS 10 12 V for single and two-cylinder gas unit with 10 mm gas supply line , mounting on single cylinder unit between flexible gas tube and gas line, on Truma- Triomatic between T-piece and gas line, on Truma-Triomatic between appliance regulator and gas line, c/w 1.5 m conn. cable	
39980-01	2.62 3.08	Control panel frame BR for flush fitting control panels	





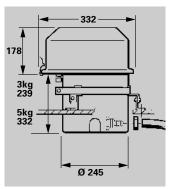
Part No.	£ Ex. VAT £ Inc. VAT		Product information
39010-28600	17.28 20.30	Gas pipe EO 8 x 1 mm plastic-laminated (6 metre roll)	
39010-28500	11.70 13.75	Pipe clips EOS 8 with rubber lining and screw (10/pack)	
39030-13200	12.45 14.63	Gas pipe EO 10 x 1 mm plastic-laminated (bar with 3 metres length)	
39030-13400	13.90 16.33	Pipe clips EOS 10 with rubber lining and screw (10/pack)	
10160-00	1.09 1.28	Straight union G 8 for gas pipe 8 mm	A
10161-00	1.57 1.84	Straight union G 10 for gas pipe 10 mm	O AL
50040-11900	2.05 2.41	Straight reducer union G 8/10 from 8 mm to 10 mm	-
50000-06500	2.44 2.87	Straight reducer union 10/Z 8 from 10 mm screw fitting to 8 mm pipe stud	Q
10170-00	3.02 3.55	Elbow union W 8 for gas pipe 8 mm	
10171-00	3.26 3.83	Elbow union W 10 for gas pipe 10 mm	
10180-00	3.80 4.47	T-union T 8 for gas pipe 8 mm	
10181-00	4.21 4.95	T-union T 10 for gas pipe 10 mm	*
10111-00	5.35 6.29	T-union T 10/8 (10 mm x 8 mm x 10 mm)	
10190-00	6.84 8.04	Cross union KR 8 for gas pipe 8 mm	6
24111-01	13.76 16.17	Manifold valve VK 2-8, inlet 8 mm with 2 outlets 8 mm, with fixing eyelet	
24131-01	18.75 22.03	Ventilblock VK 3-8, inlet 8 mm with 3 outlets 8 mm, with fixing eyelet	
24132-01	18.75 22.03	Ventilblock VK 3-10, inlet 10 mm with 3 outlets 8 mm, with fixing eyelet	
24151-01	29.91 35.14	Ventilblock VK 4-8, inlet 8 mm with 4 outlets 8 mm, with fixing eyelet	
24152-01	38.28 44.98	Ventilblock VK 4-10, inlet 10 mm with 4 outlets 8 mm, with fixing eyelet	THE REAL
20000-19600	0.48 0.56	Blanking plug BS 8 mm (for closing free outlets)	
20000-21700	0.50 0.59	Blanking plug BS 10 mm (additional)	
20000-46900	1.51 1.77	Connector 8-8 mm for joining two manifolds to each other (not illustrated)	
20000-47000	2.31 2.71	Connector 10-10 mm for joining two manifolds to each other (not illustrated)	
20000-47100	2.31 2.71	Connector 10-8 mm for joining two manifolds to each other (not illustrated)	
23110-01	9.38 11.02	Straight quick-acting valve K 8 Ms (both ends 8 mm screw-fitting)	
23190-01	10.97 12.89	Straight quick-acting valve K 8 - Z 8 Ms (outlet 8 mm pipe stud)	

Part No.	£ Ex. VAT £ Inc. VAT		Product information
23250-01	30.99 36.41	Coupling quick-acting valve KV 8	
23270-01	46.17 54.25	Branch coupling quick-acting valve AKV 8	
39010-04500	9.70 11.40	Flexible gas hose W 100 for coupling valves with coupling stud and screw-fitting R 1/4" left	
20000-22900	0.85 1.00	Bow strap 17 mm (for attaching the quick-acting and manifold valves)	Ba
20000-22700	0.44 0.52	Spacer 2 mm for bow strap 17 mm	
10690-00	5.03 5.91	Truma paste 400 (25 g tube) heat-proof sealing- and sliding paste for screw-fittings	Truna 1

Truma gas cylinder box

Truma plastic gas cylinder box for 3 or 5 kg propane
gas cylinders with ventilation 2 cm ³ . Universal fastening e.g.
free standing inside the vehicle or sunk-in the vehicle floor.

50100-01	112.70 132.42	Gas cylinder box for 3 kg propane cylinders
50110-01	112.70 132.42	Gas cylinder box for 5 kg propane cylinders



11.40

Testing kits and special tools (prices net - also for specialist shops) 54100-00 133.10 Leak testing kit DP, 156.39 Pressure pump with pressure gauge for leak testing liquid gas systems in vehicles or boats. c/w a protective bag and sealingnipple for testing two-cylinder gas units (pressure limitation at approx. 150 mbar) 4.63 Flexible gas hose W 40 1/4"I/h / 8 for leak testing on 50610-01 5.44 vehicles with a 8 mm gas supply line 50650-01 7.04 Flexible gas hose W 40 1/4"I/h / 10 for leak testing on 8.27 vehicles with a 10 mm gas supply line 54110-00 101.15 Regulator testing kit RP, with pressure gauge for testing gas pressure regulators 118.85 30 or 50 mbar, fitted in a plastic box Test adapter 1/4"I/h / 8 for testing the appliance regulator on 50040-12900 2.17 2.55 the Truma-Triomatic with 8 mm gas supply line 50040-12800 2.17 Test adapter 1/4"I/h / 10 for testing the appliance regulator on the Truma-Triomatic with 10 mm gas supply line 2.55 50000-13800 65.53 Gas-pipe bender for gas supply line Ø 8 x 1 mm 77.00 Gas-pipe bender 50000-16100 83.24 97.81 for gas supply line Ø 10 x 1 mm 50000-14400 40.65 Gas-pipe cutter 47.76 39010-31800 7.85 Pre cutting key, for pre-assembling olives 9.22 on gas tubes 8 mm and 10 mm Bore-crown Ø 102 mm 50000-14500 35.78 42.04 for air duct leadthrough E 2800 A/E 4000 A 50000-13300 18.88 Bore-crown Ø 83 mm for wall flue Trumatic C 3402/C 6002 or 22.18 wall-, roof- and floor flue Trumatic E 2800/E 4000 Bore-crown Ø 70 mm 50000-14600 18.88 22.18 for wall flue Trumatic E 2400, roof flue Trumatic S 5002 (E) (K) or air outlet BE and end air outlet EN 50000-14700 18.88 Bore-crown Ø 64 mm for floor flue Trumatic E 2400 22.18 50000-14800 18.88 Bore-crown Ø 60 mm for roof flue Trumatic S 2200 und S 3002 (P) (K) 22.18 50000-13500 8 53 Bore-crown Ø 22 mm for the leadthrough 10.02 of the gas supply line or control panel cables 50000-13600 Holder for bore-crowns over Ø 25 mm 20.41 23.98 50000-12500 4.01 Spare drill bit 84 mm long for holder over Ø 25 mm 4.71 50000-13700 13.24 Holder for bore-crown Ø 22 mm 15.56 4.01 Spare drill bit 79 mm long for holder Ø 22 mm 50000-11600 4.71 30030-33000 10.45 Stainless-steel exhaust duct bender (Biegeboy) 12.28 30030-08000 9.70 Duct cutting device for stainless-steel exhaust ducts





International Sales and Service

The majority of Truma products are covered by a two year warranty.

Truma products are manufactured to a very high standard. Our Dealer Service Network in the U.K. and Europe are appointed on technical service and product knowledge. Should you experience any problems with a Truma product that your Truma Service Centre cannot solve to your complete satisfaction, please ring our Customer Service at Truma (UK) Limited tel. (01283) 51 10 92 fax. (01283) 53 21 28

Our aim is to keep you warm and safe